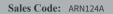
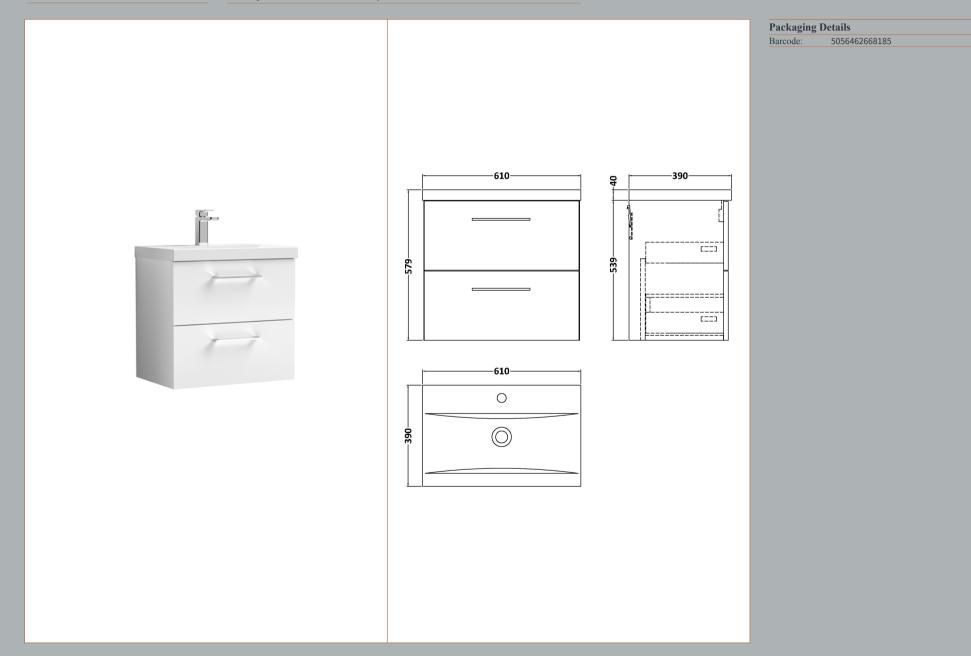
## TECHNICAL DATA SHEET





**Description:** 600 Wh 2-Drawer Vanity & Basin 1



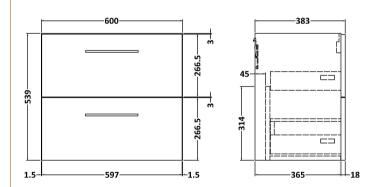
## TECHNICAL DATA SHEET

ROXOR

Sales Code: NVF124

**Description:** 600 Wh 2-Drawer Unit (365 Deep)





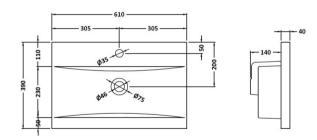
| Product Dimensions         |                                |  |
|----------------------------|--------------------------------|--|
| Height (mm):               | 539                            |  |
| Width (mm):                | 600                            |  |
| Depth (mm):                | 383                            |  |
| Nett Weight (kg):          | 21.5                           |  |
| Packaging Dimensions       |                                |  |
| Height (mm):               | 560                            |  |
| Width (mm):                | 620                            |  |
| Depth (mm):                | 405                            |  |
| Gross Weight (kg):         | 22                             |  |
| Packaging Data             |                                |  |
| Box Colour:                | Brown Cardboard Box - Printed  |  |
| Box Qty:                   | 0                              |  |
| Label Size:                | 0 x 0                          |  |
| Label Colour:              | Not Applicable                 |  |
| Label Qty:                 | 0                              |  |
| Outer Box Dimensions (If A | Applicable)                    |  |
| Height (mm):               | TT (1127)                      |  |
| Width (mm):                |                                |  |
| Depth (mm):                |                                |  |
| Gross Weight (kg):         |                                |  |
| Barcode:                   | 5056462614410                  |  |
| Product Details            |                                |  |
| Country of Origin:         | China                          |  |
| Fitting Instruction:       | No                             |  |
| CE & UKCA:                 | N/A                            |  |
| FSC Certified Materials:   | Yes                            |  |
| Colour:                    | Gloss White                    |  |
| Construction Method:       | Cam & Wood Dowel               |  |
| Construction Type:         | Rigid                          |  |
| Cabinet Finish:            | MFC Painted Gloss              |  |
| Fascia Finish:             | Mdf Painted Gloss              |  |
| Cabinet Thickness (mm):    | 16                             |  |
| Fascia Thickness (mm):     | 18                             |  |
| Drawer Included:           | Yes                            |  |
| Drawer Type:               | 80mm High Metal S/C Inc Galler |  |
| No of Shelves:             | 0                              |  |
| Hinge Type:                | Not Applicable                 |  |
| Hinge Included:            | Not Applicable                 |  |
| Adjustable Legs:           | No, Not Required               |  |
| Fixings Included:          | Yes                            |  |
| Handle Style:              | Contemporary                   |  |
| Waste Shroud:              | Yes                            |  |
| Handle Included:           | Yes, Supplied                  |  |
| Handle Type:               | D-Shape                        |  |

ROXOR

Sales Code: NVM013

**Description:** 600 Mid-Edged Basin 1 Th





| Product Dime       | nsions  |                               |  |
|--------------------|---|-------------------------------|--|
| Height (mm):       | 0   |                               |  |
| Width (mm):        | 0   |                               |  |
| Depth (mm):        | 0   |                               |  |
| Nett Weight (kg)   | : 11  |                               |  |
| Packaging Di       | mensions  |                               |  |
| Height (mm):       | 200   |                               |  |
| Width (mm):        | 410   | 410                           |  |
| Depth (mm):        | 630   | 630                           |  |
| Gross Weight (k    | g): 11  |                               |  |
| Packaging Da       | ta  |                               |  |
| Box Colour:        | Brown Ca  | rdboard Box - Printed         |  |
| Box Qty:           | 0   |                               |  |
| Label Size:        | 0 x 0   |                               |  |
| Label Colour:      | White Lab   | White Label                   |  |
| Label Qty:         | 0   | 0                             |  |
| Outer Box Di       | mensions (If Applicable)                                |                               |  |
| Height (mm):       |   |                               |  |
| Width (mm):        |   |                               |  |
| Depth (mm):        |   |                               |  |
| Gross Weight (k    | g):   |                               |  |
| Barcode:           | 50553690  | 43415                         |  |
| Product Detai      | ls  |                               |  |
| Country of Origi   | n: China  |                               |  |
| Fitting Instructio | n: No   | No                            |  |
| Certification: Cl  | E & UKCA: No WRAS: N                                    | /A WRAS No: N/A               |  |
| Product Material   | : Vitreous O  | Vitreous China                |  |
| Fixing Supplied:   | No  | No                            |  |
|                    |   |                               |  |
| Pans/Bidets:       | Trap Style: Not Applicable                              | Includes Seat: Not Applicable |  |
| Seats:             | Seat Type: Not Applicable                               | Material: Not Applicable      |  |
|                    | Function: Not Applicable                                | Hinge Type: Not Applicable    |  |
|                    | Hinge Material: Not Applicab                            | le                            |  |
|                    |   |                               |  |
| Cisterns:          | Operating Type: Not Applicable Fittings: Not Applicable |                               |  |
|                    | Lever Type: Not Applicable                              |                               |  |
|                    |   |                               |  |
|                    | Tap Hole: One Taphole                                   | Chain Stay Hole: No           |  |
|                    | Template: Not Required                                  | Waste Type Req: Slotted       |  |
|                    | Overflow Inc: Yes                                       | Overflow Cover: Yes           |  |
|                    | Inner Bowl Depth (mm): 125r                             | mm                            |  |